

INTERNATIONAL SOCIETY OF SPACE ENGINEERING IN LIFE SCIENCE & MEDICINE

MINERVA

A CubeSat for demonstrating DNA damage mitigation against space radiation in C. elegans by using genetic modification

> Tanchanok Tangwattanasirikun Sub-project Manager of Minerva Sean Gallup Science Co-lead of Minerva Sumeth Klomchitcharoen . Project Manager of Minerva Mahidol University

Space Ionizing Radiation

Severe health risk of Space exploration

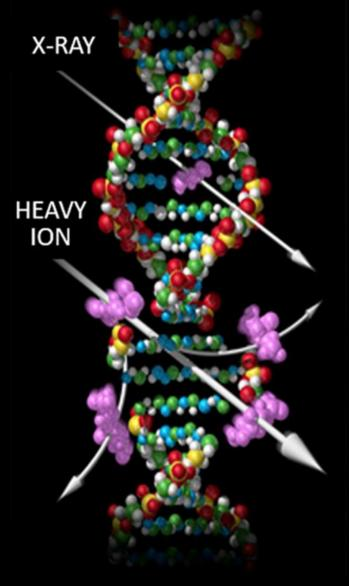
~300 mSv per year on ISS

2 mSv per year on Earth

> 1200 mSv per round trip during mission to Mars

EFFECTS FROM SPACE IONIZING RADIATION

DNA damage



DATIM

DNA lesion

• • / / | 💊

Double strand break (DSBs)



Decrease the repairability of DNA





Chronic health disease



Cancer (Cell mutation)



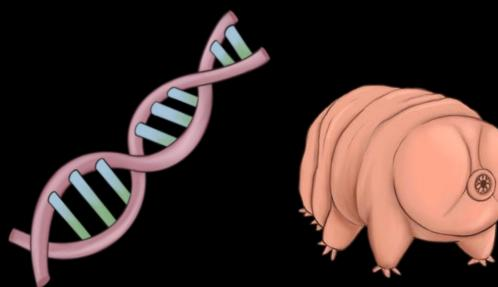
Apoptosis (Cell death)

Our Paramount Objective

Inhibit DNA damage against deep-space radiation exposure by

genetic modification

Gene Editing Process



Damage suppressor protein (Dsup) in tardigrade

Dsup proteins make tardigrade withstand radiation doses, up to 4000 Gy

Prevent DNA damage occurring in tardigrade





Gene Editing Process

Model organism

Caenorhabditis elegans (C. elegans)



Credit photo: https://arstechnica.com/science/2017/05/worm-moms-pumpseggs-full-of-toxin-demand-they-inherit-an-antidote/

Animal (Animalia: Nematoda)

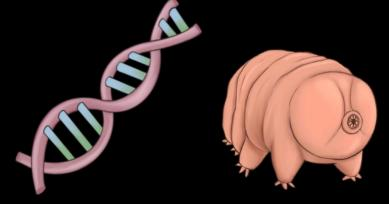
Can hibernate up to 4 months

83 % of human homologous genes

Has an ability to replicate human diseases


Gene Editing Process





Synthesized Dsup-coding gene

Damage suppressor protein (Dsup) in tardigrade



C. elegans Gene C. elegans Gene GFP Dsup

Transgenic C. elegans with Dsup protein

+ Green fluorescent protein (GFP)



Microinjection





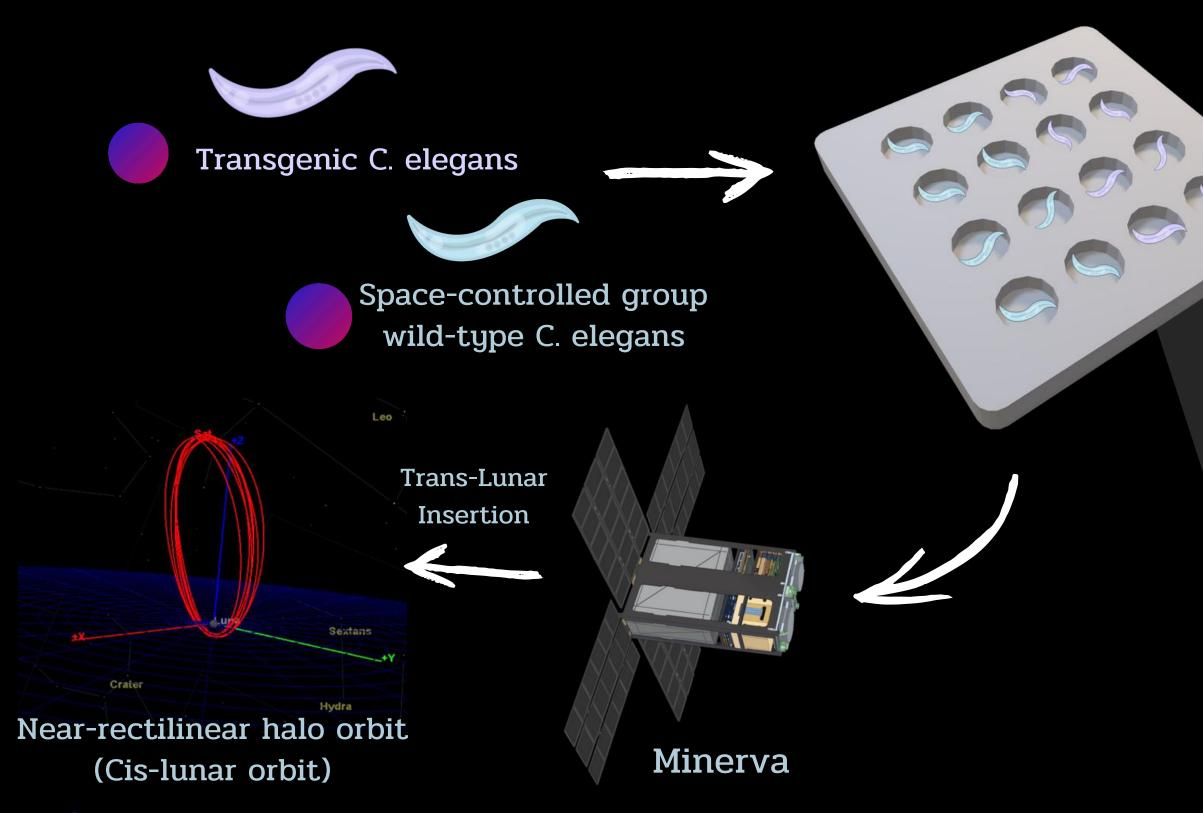




Wild-type Caenorhabditis elegans (C. elegans)

Gene insertion

Concept of Operation



Ground-controlled group C. elegans will remain on Earth as a reference



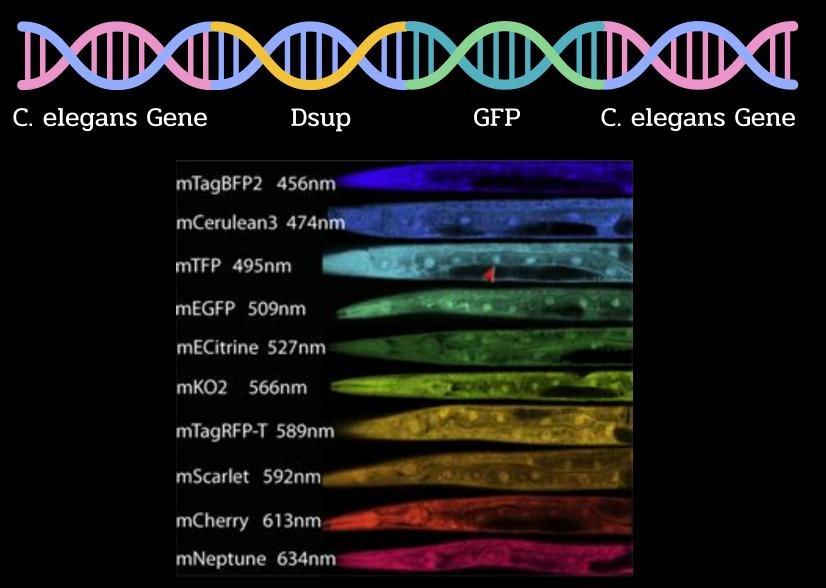
AIBO payload 16 wells microfluidic chip

	LED	PCB Heater	LED	
Fluid inlet				
PDMS		Jemperature sensor		PDMS
	Filter	Heater	Filter	
	Sensor	РСВ	Sensor	

Experiment Analysis Method

How can we observe DNA damage?

Investigating amount of Green fluorescent protein (GFP) coexpression in neuron of C. elegans

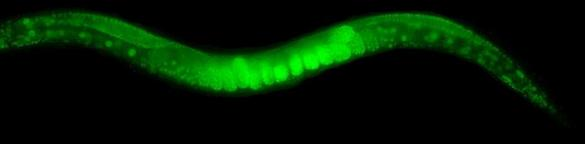


Types of fluorescent protein

Credit photo: https://doi.org/10.1016/j.tma.2018.01.001



Without GFP tag




With GFP tag

Credit photo: http://wormcas9hr.weebly.com/

Experiment Analysis Method AIBO After Before Space radiation Wild-type C. elegans (without Dsup protein)

GFP expression in neuron of both C. elegans before radiation exposure

GFP expression decrease after exposure to radiation due to DNA damage




Transgenic C. elegans (with Dsup protein)

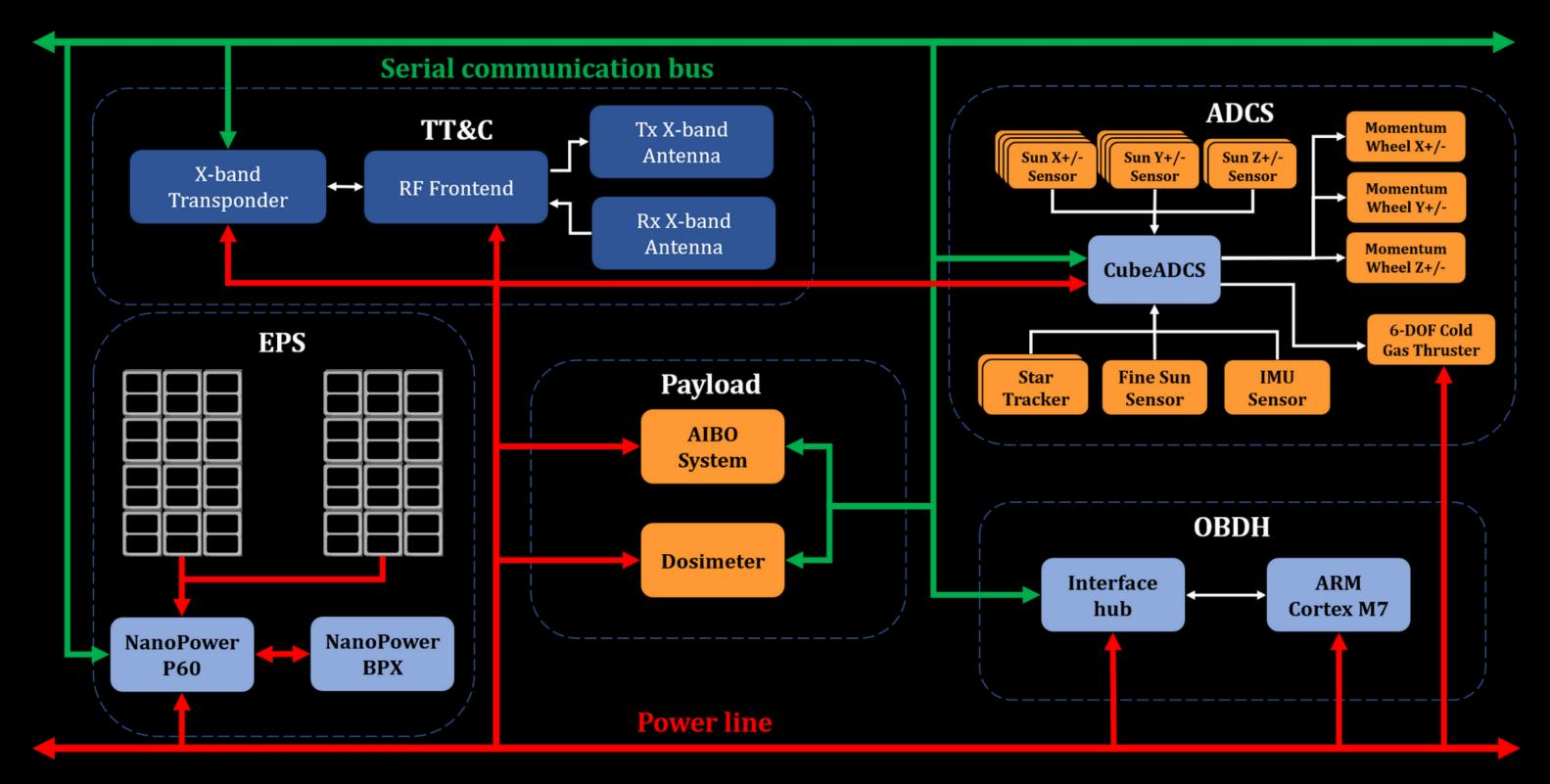
Minerva Specification



Estimated cost ~ \$ 1.2 Millions



Minerva System Diagram



Acronym: Autonomous Intelligence Biological Operating System (AIBO); Attitude determination and control subsystem (ADCS); Telemetry Tracking & Command Subsystem (TT&C); On-Board Data Handling Subsystem (OBDH); Electrical Power Subsystem (EPS)

Payload



Autonomous intelligence biological operating system

- 8 microfluidic chips (16 wells each)
- Thermal control system at 20 °C
- Two optical detecting system (Blue LED for monitoring GFP and near-infared LED for structure imaging)
- Syringe pumps for control C. elegans nutrients (control hibernation)

- (TID)



Radiation dosimeter • Timepix-based linear energy transfer radiation spectrometer (LETS) • Provide radiation dose measurement throughout the mission • Compute and store total ionizing dose

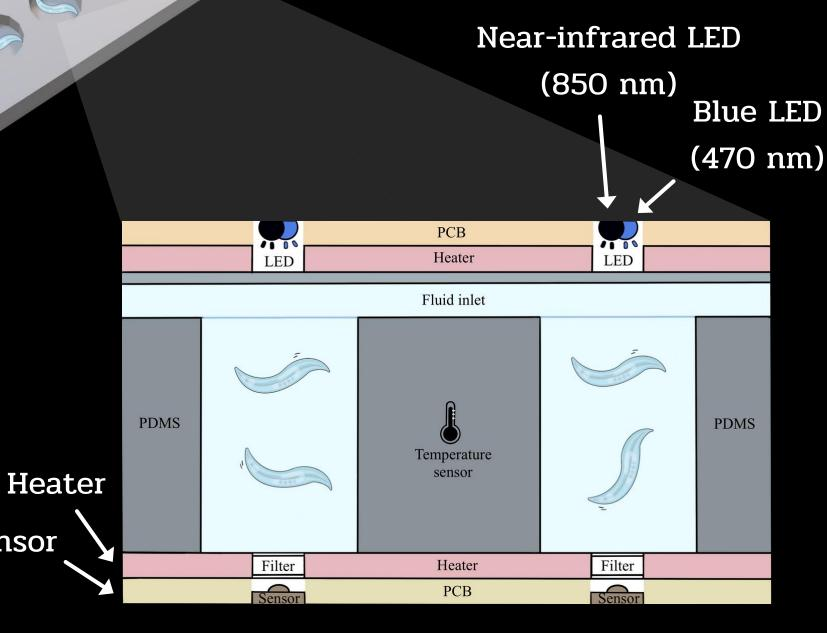
Credit photo: https://kt.cern/technologies/timepix3

Payload

Sensor

Autonomous intelligence biological operating system

- 8 microfluidic chips (16 wells each)
- Thermal control system at 20 °C
- Two optical detecting system (Blue LED for monitoring GFP and near-infared LED for structure imaging)
- Syringe pumps for control C. elegans nutrients (control hibernation)

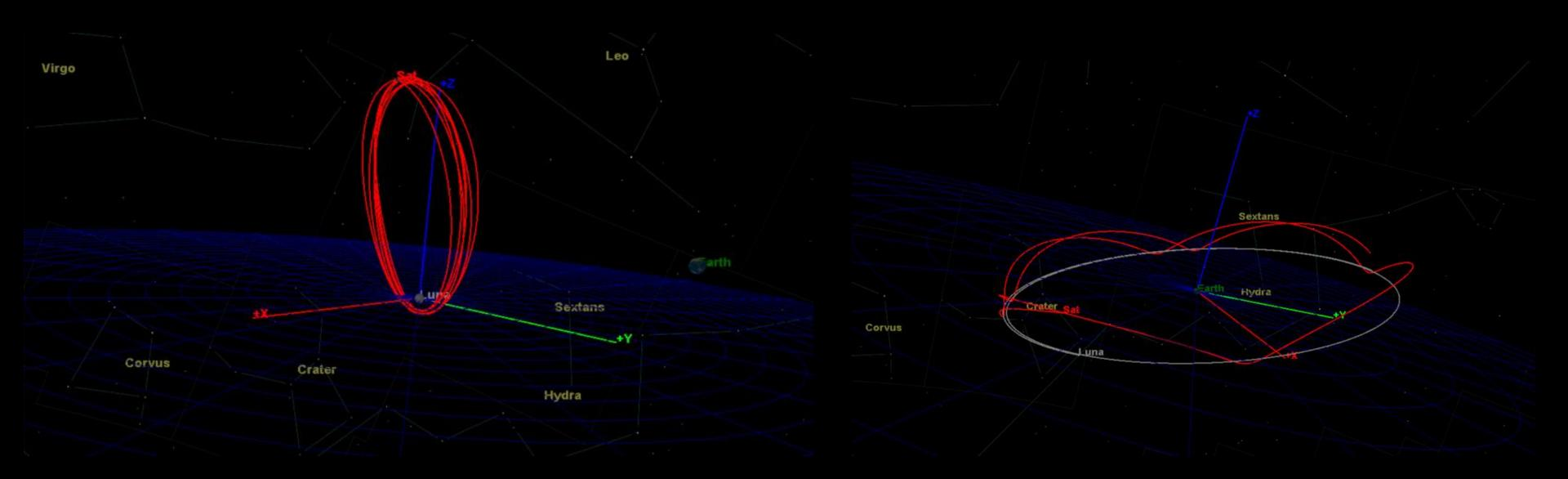


AIBO payload 16 wells microfluidic chip

Credit photo: https://kt.cern/technologies/timepix3

ORBITAL TRAJECTORY SIMULATION

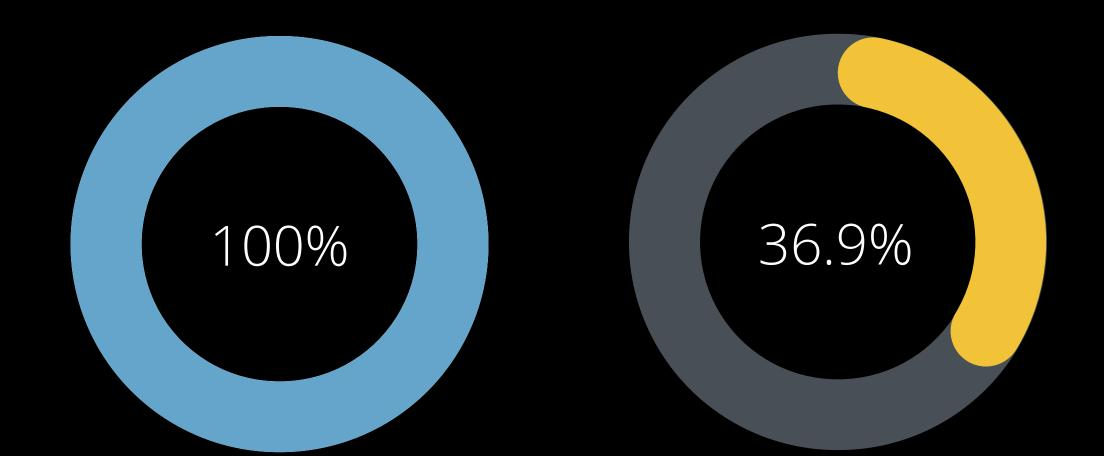
L2 North family near-rectilinear halo orbit (NRHO)



Moon-centered Earth-Moon rotating frame

Earth-centered Sun-Earth rotating frame

POWER BUDGET ANALYSIS

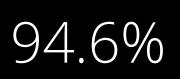


Maximum Generated

84 W at BOL

Average Consumption

30.998 W



Peak Consumption

78.593 W

LINK BUDGET ANALYSIS

Downlink

Power Min. 10.5 dB

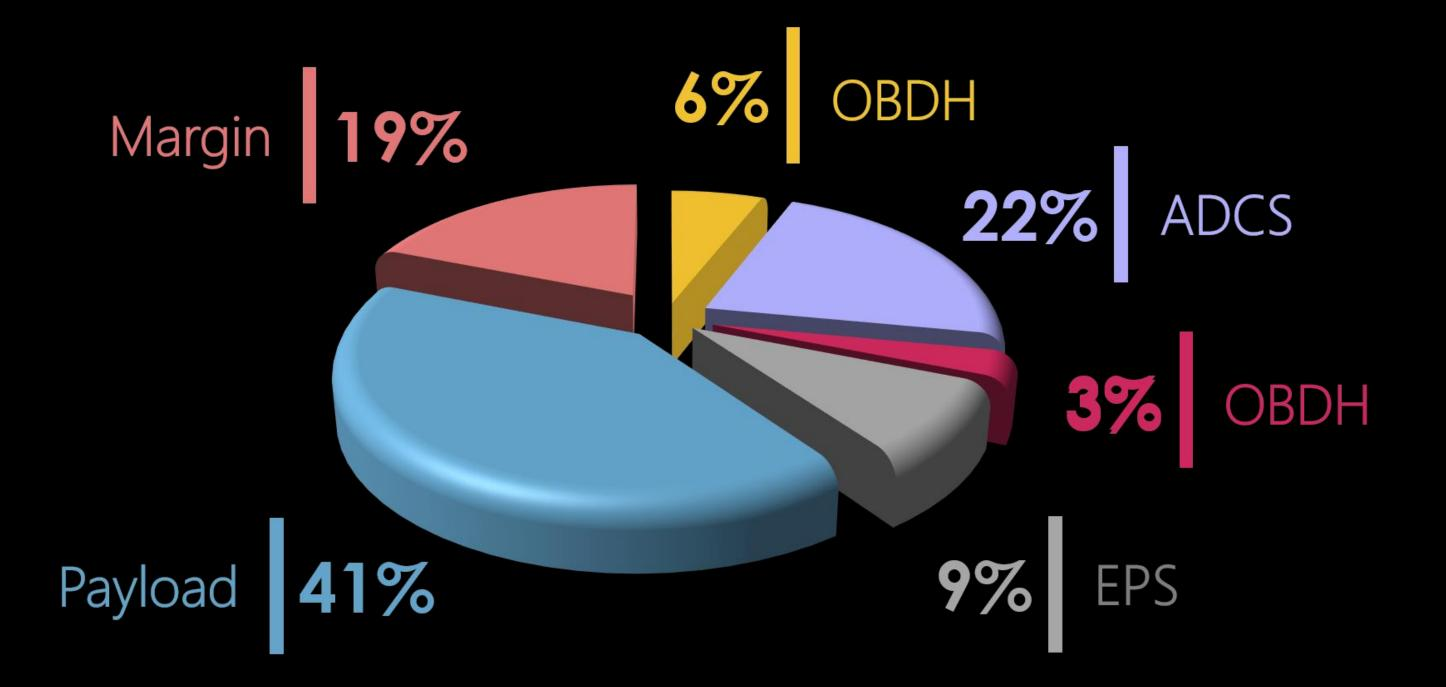
70% Link margin

Uplink

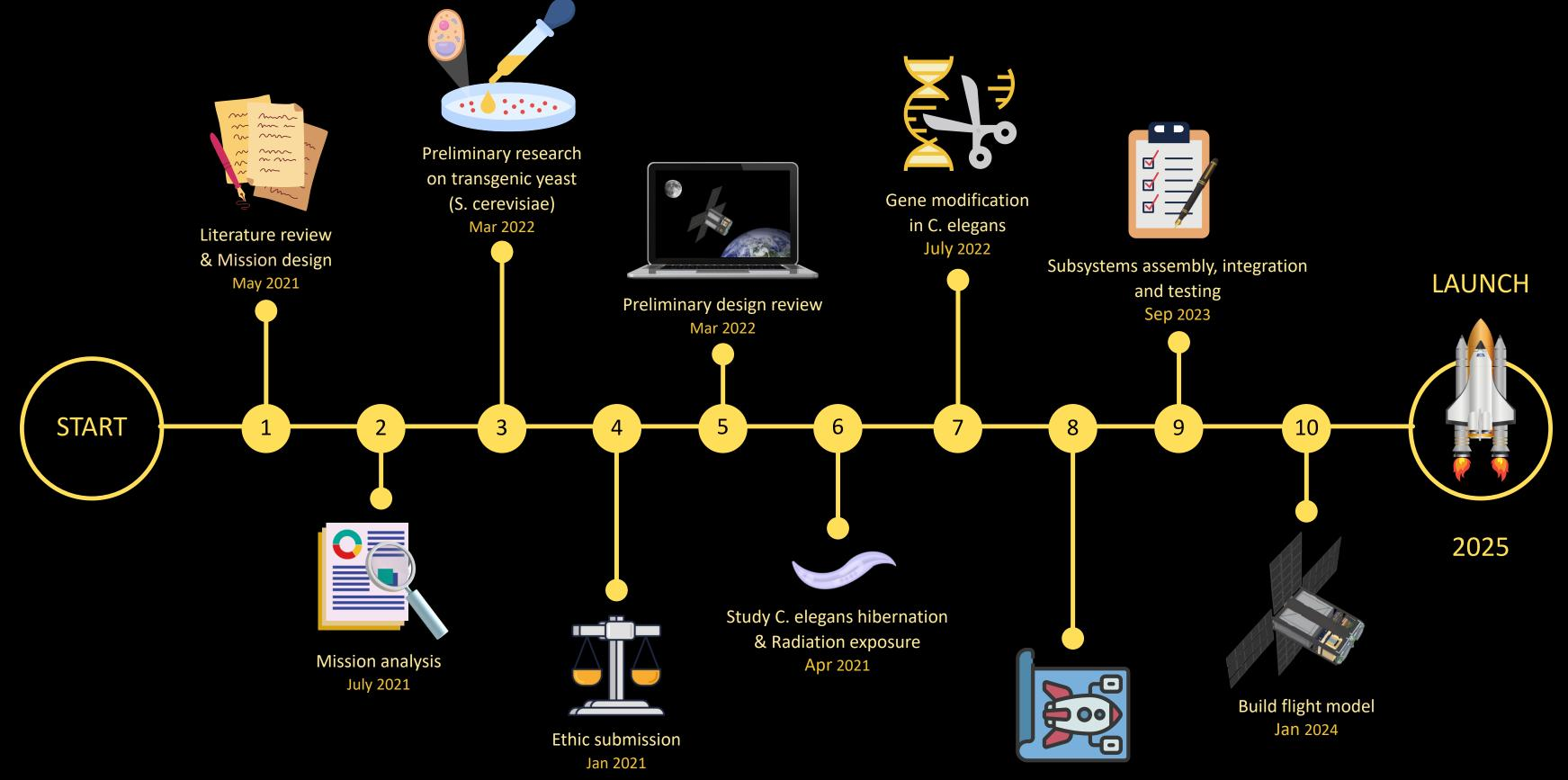
Power Min. 10.5 dB

87.5% Link margin

VOLUME BUDGET ANALYSIS



Mission Timeline



Engineering model development Dec 2022

Conclusion





CubeSat platform with autonomous technologies for culturing C. elegans and DNA damage detection








Future space medicine development





Prevent long term chronichealth disease



Increase feasibility for future space exploration



INTERNATIONAL SOCIETY OF SPACE ENGINEERING IN LIFE SCIENCE & MEDICINE

United Nation Sustainable Development Goals (UNSDGs)



- Provide CubeSat platform to study the biological effects of C. elegans
- Provide a rudimentary basis for developing space medicine that protects astronauts from radiation in the future



 Space community for educating next generation of space engineer • Establish a learning foundation corresponding to space biology



Assoc. Prof. Dr. Yodchanan Wongsawat Project Investigator Sumeth Klomchitcharoen Project Manager

Our Team

Sean Gallup Science Co-lead Astrophysics Norawit Nangsue Guidance, Navigation & Control



Pichamon Phatthanaanukun Spacecraft System



Benjamard Jirapanyalerd AIBO & Dosimeter



Siripak Chattanupakorn Radiobiology



Visarut Rungpongvanich Caenorhabditis elegans

Tanchanok Tangwattansirikun Sub-project Manager

Jin Tangkijngamwong Structure & Thermal control

Pisitchai Tachavises Science Co-lead Astrobiology

Noparin Smerwong Gene editing Peetimon Arunwiriyahkit Gene editing



INTERNATIONAL SOCIETY OF SPACE ENGINEERING IN LIFE SCIENCE & MEDICINE

Question?

Contact us

Instagram: https://www.instagram.com/isslm_minerva Facebook: https://www.facebook.com/ISSLsM

Sumeth Klomchitcharoen

Project Manager of Minerva

Email: sumeth.klo@student.mahidol.ac.th

Tanchanok Tangwattanasirikun

Sub-project Manager of Minerva

Email: tanchanok.tan@student.mahidol.ac.th